

NavBar[™] Under Panel Mount





Environmental

Vibration & Shock:

Impact Resistance:

Sealing:

Operational temperature:

Weather Resistance:

Performance

Operational Key Life: Certification:

Specification

Rating: Connection: Audio:

Ground:

USB Cable Interconnect Cable ETSI 6M3

IK09 (10J Rating) (when correctly installed to a panel)

All dimensions in mm

IP65 (when correctly installed to a panel)

-20°C to +70°C (dry)

IP65 (when panel mounted)

>4 million cycles per key CE / FCC / UL

ating: 5V +/- 0.25V (USB 2.0)

Mini USB B Socket 3.5mm Audio Jack Socket (Illuminated)

150mm ESD ground wire fitted to Audio Module

Not included

0.75m cable (NavBar to Audio Module) included with Audio Module The version shown above is designed for under-panel installation. A surface mounted version is also available. Successful implementation of the NavBar™ requires a compliant host application featuring synthesized or recorded human voice audio content.

NavBar™ was developed in association with the Trace Research & Development Center with support from the University of Wisconsin. NavBar™ is a compliant tactile interface device for use as part of an ADA audible menu navigation system or EZ-Access® implementation.

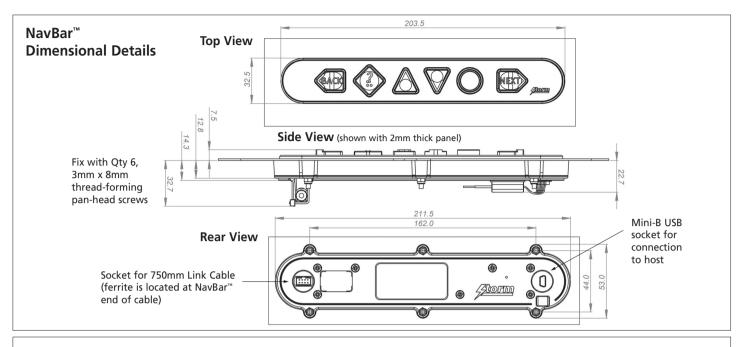
- Space efficient horizontal format for use with contemporary touch-screen kiosks.
- Audible references to a key's position and function are easier to understand.
 For example: 'The circular shaped 'select' key is the second key from the right'.
- Distinctive keytop shapes and tactile symbols help to identify each key's specific function.
- Colour coded keys make identification of key function easier for those with partial vision.
- NavBar[™] can be specified in fully illuminated or partially illuminated configurations.
- The intensity of keytop illumination can be adjusted or turned off when not in use.
- Illuminated keytops are lit by a dedicated LED light source. Each LED is independently controllable.
- The NavBar™ utility software, allows the default illumination status and device 'wake-up' behaviour to be configured. USB key-press codes and default sound volume settings can also be changed.
- The optional Audio Module features accessible sound volume controls and an illuminated jack plug socket for headset connection. (Audio Module supplied separately).
- The Audio Module can be positioned separately from the NavBar[™] to optimize system ergonomics and accessibility.
- Audio Module is connected to the NavBar[™] via a ribbon cable (supplied).
- $\bullet\,$ NavBar $^{\!\scriptscriptstyle\mathsf{TM}}$ is connected to the host system via a single USB cable (supplied separately).

Storm, Storm ATP, Storm Interface, NavBar and Audio Module are trademarks of Keymat Technology Ltd. All rights reserved. EZ Access® is a trademark of the Wisconsin Alumni Research Foundation.





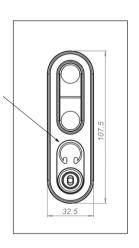
NavBar[™] Under Panel Mount



Audio Module Dimensional Details

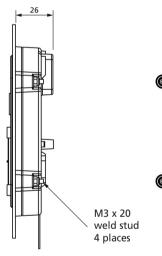
Note that the raised headphone symbol will be rotated 90° clockwise for horizontal version

Top View

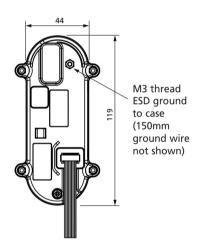


EZB2-505H0

Side View



Rear View



Part Numbers

NavBar™ Silver with White Keys (fully illuminated), Surface Mount NavBar™ Silver with White Keys (fully illuminated), Under-panel	EZB6-43000 EZB6-43002
NavBar [™] Black with White Keys (fully illuminated), Surface Mount NavBar [™] Black with White Keys (fully illuminated), Under-panel	EZB6-53000 EZB6-53002
NavBar [™] Silver with Coloured Keys (partially illuminated), Surface Mount NavBar [™] Silver with Coloured Keys (partially illuminated), Under-panel	EZB6-73000 EZB6-73002
NavBar™ Black with Coloured Keys (partially illuminated), Surface Mount NavBar™ Black with Coloured Keys (partially illuminated), Under-panel	EZB6-63000 EZB6-63002
Audio Module (Vertical) Silver, Interconnect Cable Audio Module (Horizontal) Silver, Interconnect Cable	EZB2-40500 EZB2-405H0
Audio Module (Vertical) Black, Interconnect Cable	EZB2-50500

Audio Module (Horizontal) Black, Interconnect Cable

Accessories

Spare Interconnect Cable, 0.75m EZB2-01 USB Cable, Mini-B to Type A, 0.9m 4500-01

For more information & to order:











www.storm-interface.com