

Technical Data Green Products

Data Sheet N1219, Rev. B

309CNQ135/309CNQ150 SCHOTTKY RECTIFIER

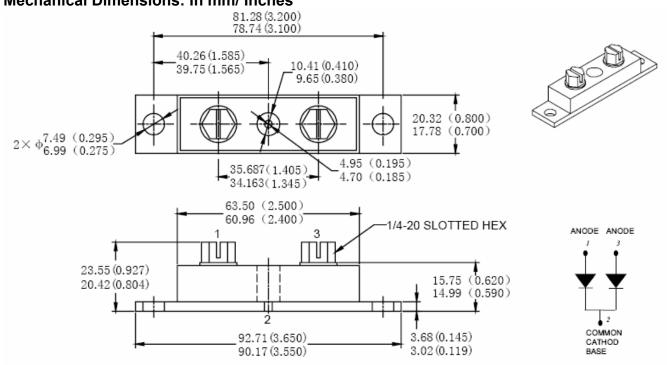
Applications:

- High current switching power supply Plating power supply Free-Wheeling diodes
- Reverse battery protection Converters UPS System Welding

Features:

- 175 °C T_J operation
- · Center tap module
- High purity, high temperature epoxy encapsulation for enhanced mechanical strength and moisture resistance
- Low forward voltage drop
- High frequency operation
- · Guard ring for enhanced ruggedness and long term reliability
- This is a Pb Free Device
- All SMC parts are traceable to the wafer lot
- Additional testing can be offered upon request

Mechanical Dimensions: In mm/ Inches



PRM4 (Non-Isolated)

MARKING, MOLDING RESIN

Marking for 309CNQ135/150, 1st row SS YYWWL, 2nd row 309CNQ135/150 Where YY is the manufacture year

WW is the manufacture week code

L is the wafer's Lot Number

Molding resin

Epoxy resin UL:94V-0

[•] Weiqi Street, Airport Development Zone, Jiangning District, Nanjing, China 211113 🗏 (86) 25-87123907 •

[•] FAX (86) 25-87123900 • World Wide Web Site - http://www.sangdest.com.cn • E-Mail Address - sales@ sangdest.com.cn •



309CNQ... SERIES

Technical Data Data Sheet N1219, Rev. B Green Products

Maximum Ratings:

Characteristics	Symbol	Condition	Max.		Units
Peak Inverse Voltage	V_{RWM}	-	135	309CNQ135	V
			150	309CNQ150	
Max. Average Forward	I _{F(AV)}	50% duty cycle @T _C =110°C,	150	per leg	Α
Current		rectangular wave form	300	per device	
Max. Peak One Cycle Non- Repetitive Surge Current (per leg)	I _{FSM}	8.3 ms, half Sine pulse	1440		А

Electrical Characteristics:

Characteristics	Symbol	Condition	Max.	Units
Max. Forward Voltage Drop (per leg) *	V_{F1}	 @ 150A, Pulse, T_J = 25 °C @ 300A, Pulse, T_J = 25 °C 	1.03 1.22	V
	V _{F2}	 @ 150A, Pulse, T_J = 125 °C @ 300A, Pulse, T_J = 125 °C 	0.71 0.82	V
Max. Reverse Current (per	I _{R1}	$@V_R = \text{rated } V_R T_J = 25 ^{\circ}\text{C}$	3	mA
leg) *	I _{R2}	$@V_R = \text{rated } V_R T_J = 125 ^{\circ}\text{C}$	45	mA
Max. Junction Capacitance (per leg)	Ст	$@V_R = 5V, T_C = 25 °C$ $f_{SIG} = 1MHz$	4000	pF
Typical Series Inductance (per leg)	L _S	Measured lead to lead 5 mm from package body	7.0	nΗ
Max. Voltage Rate of Change	dv/dt	-	10,000	V/μs

^{*} Pulse Width < 300µs, Duty Cycle <2%

Thermal-Mechanical Specifications:

Characteristics	Symbol	Condition	Specifi	Units			
Max. Junction Temperature	T_J	-	-55 to	°C			
Max. Storage Temperature	T_{stg}	-	-55 to	°C			
Maximum Thermal Resistance Junction to Case (per leg)	$R_{ heta JC}$	DC operation	0.50		°C/W		
Maximum Thermal Resistance Junction to Case (per package)	$R_{ heta JC}$	DC operation	0.25		°C/W		
Typical Thermal Resistance, case to Heat Sink	$R_{ heta cs}$	Mounting surface, smooth and greased	0.10		°C/W		
Mounting Torque	Тм	-	Mounting Torque Terminal Torque	24(min) 35(max) 35(min) 46(max)	Kg-cm		
Approximate Weight	wt	-	79		g		
Case Style	PRM4 Non-Isolated						



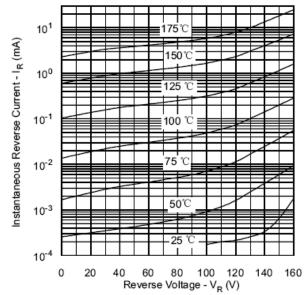
Technical Data Data Sheet N1219, Rev. B **Green Products**

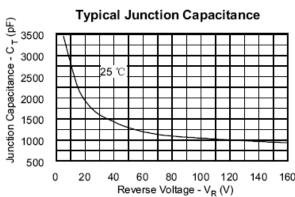
Typical Forward Characteristics 10² 175 ℃ Instantaneous Forward Current - I_F (A) 10¹ 125 ℃ = 10⁰ 10⁻¹ 10⁻² 0.0 0.2 0.6 8.0 1.0

0.4

Forward Voltage Drop - V_F (V)

Typical Reverse Characteristics





[•] Weiqi Street, Airport Development Zone, Jiangning District, Nanjing, China 211113 🗏 (86) 25-87123907 •

[•] FAX (86) 25-87123900 • World Wide Web Site - http://www.sangdest.com.cn • E-Mail Address - sales@ sangdest.com.cn •



309CNQ... SERIES

Technical Data
Data Sheet N1219. Rev. B

Green Products

DISCLAIMER:

- 1- The information given herein, including the specifications and dimensions, is subject to change without prior notice to improve product characteristics. Before ordering, purchasers are advised to contact the SMC Sangdest Microelectronics (Nanjing) Co., Ltd sales department for the latest version of the datasheet(s).
- 2- In cases where extremely high reliability is required (such as use in nuclear power control, aerospace and aviation, traffic equipment, medical equipment, and safety equipment), safety should be ensured by using semiconductor devices that feature assured safety or by means of users' fail-safe precautions or other arrangement.
- 3- In no event shall SMC Sangdest Microelectronics (Nanjing) Co., Ltd be liable for any damages that may result from an accident or any other cause during operation of the user's units according to the datasheet(s). SMC Sangdest Microelectronics (Nanjing) Co., Ltd assumes no responsibility for any intellectual property claims or any other problems that may result from applications of information, products or circuits described in the datasheets.
- .
 4- In no event shall SMC Sangdest Microelectronics (Nanjing) Co., Ltd be liable for any failure in a semiconductor device or any secondary damage resulting from use at a value exceeding the absolute maximum rating.
- 5- No license is granted by the datasheet(s) under any patents or other rights of any third party or SMC Sangdest Microelectronics (Nanjing) Co., Ltd.
- 6- The datasheet(s) may not be reproduced or duplicated, in any form, in whole or part, without the expressed written permission of SMC Sangdest Microelectronics (Nanjing) Co., Ltd.
- 7- The products (technologies) described in the datasheet(s) are not to be provided to any party whose purpose in their application will hinder maintenance of international peace and safety nor are they to be applied to that purpose by their direct purchasers or any third party. When exporting these products (technologies), the necessary procedures are to be taken in accordance with related laws and regulations..